# **Quarterly report**

**QUARTER 1** 

Financial year 2022-23



**Complaints July to September 2022** 

16,310

total complaints referred to providers



Mobile services were the most complained about service type

6,605 complaints



#### **Enquiries**

6,907 enquiries

#### **Top 5 issues**

No or delayed action by provider

Service and equipment fees

Resolution agreed but not met

No phone or internet service

Intermittent service or drop outs

#### **Providers**



10.4% of providers had a complaint in Q1

90.5% of total complaints came from the top 10 providers

#### Who complained



small business consumers

#### Dispute resolution



complaints came back unresolved from providers

#### **Contacts**

Online

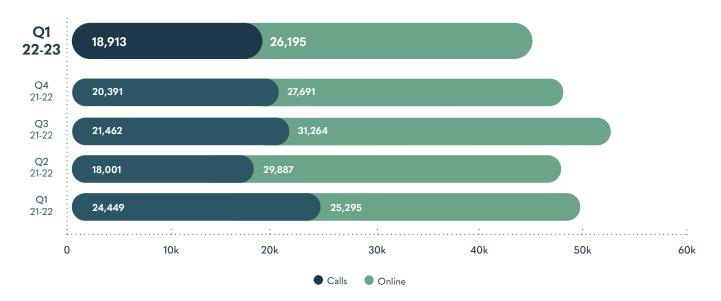
Calls



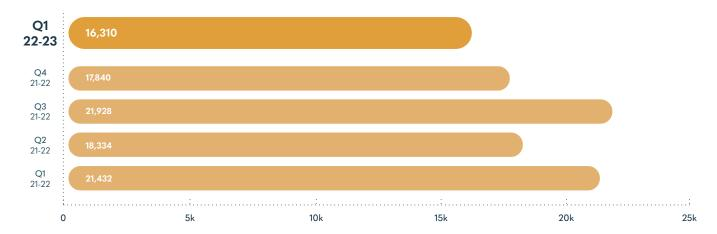


# Contacts and complaints

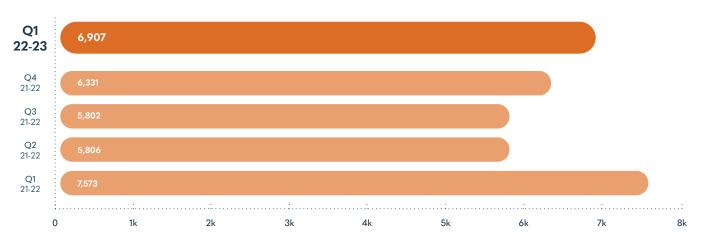
#### Contacts



#### Complaints



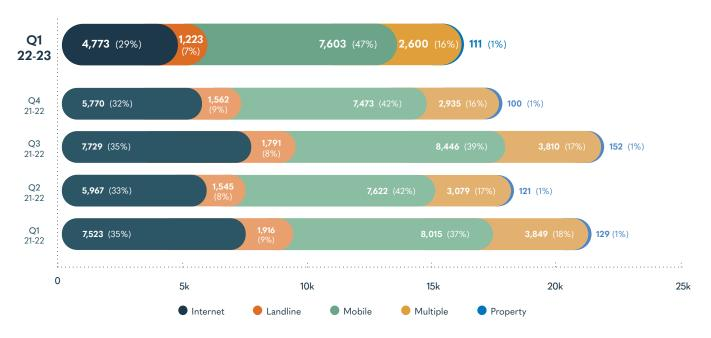
#### Enquiries



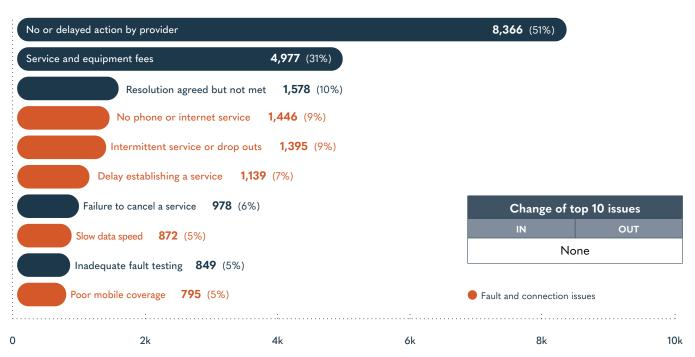


# Complaints by service type

#### Complaints by service type

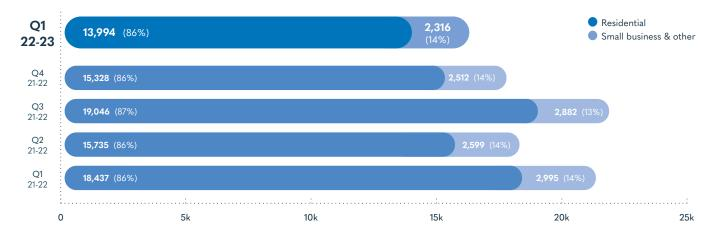


#### Top 10 issues in complaints

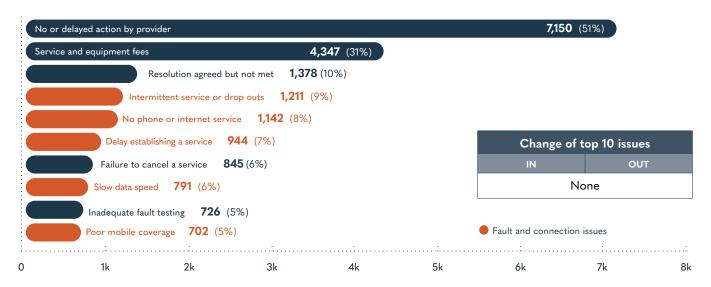


# Who complained

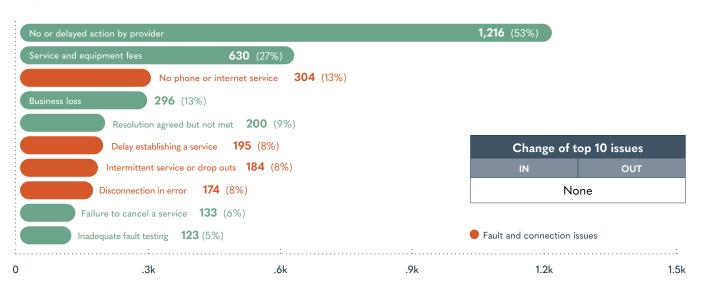
#### Complaints by consumer type



#### Top 10 issues for residential consumers

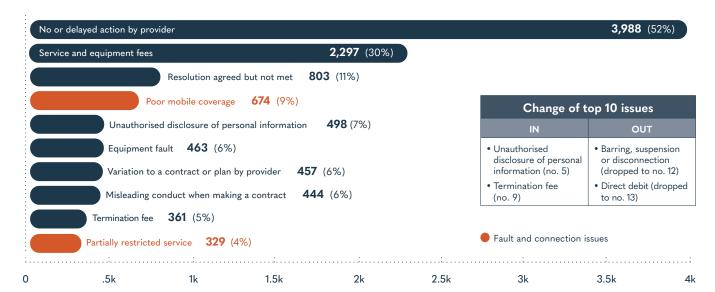


#### Top 10 issues for small businesses

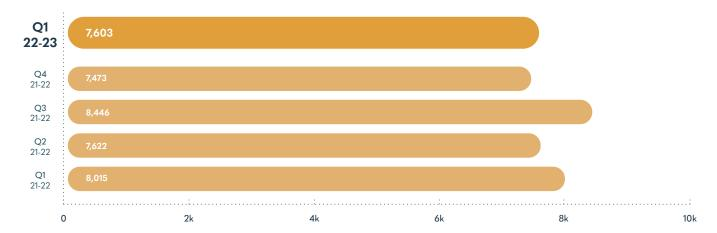


# Complaints about mobile services

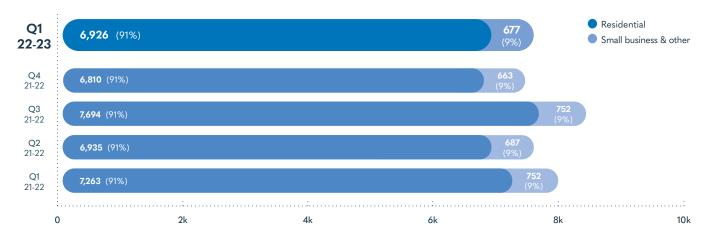
#### Top 10 issues for mobile services



#### Mobile complaints



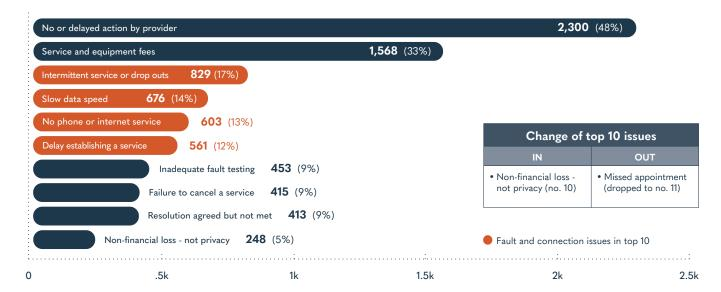
#### Mobile complaints by consumer type



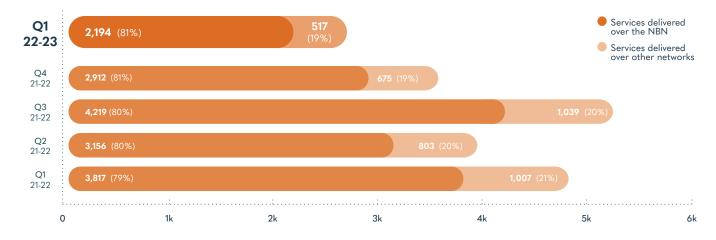


## Complaints about internet services

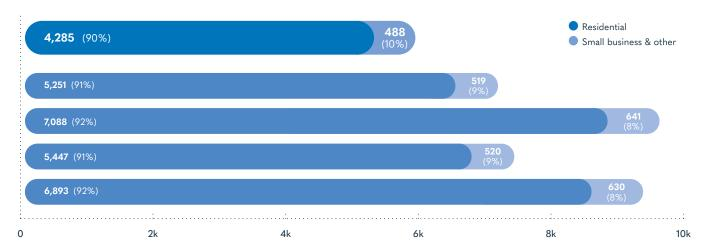
#### Top 10 issues for internet services



#### Fault and connection complaints



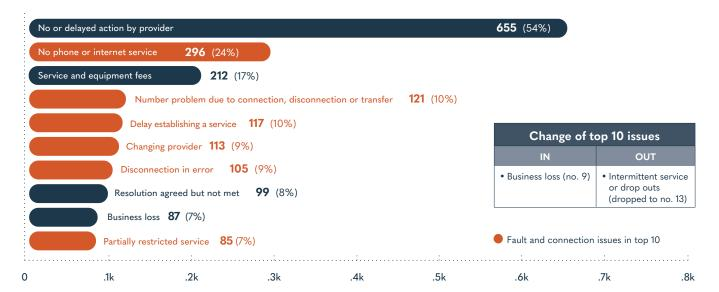
#### Internet complaints by consumer type



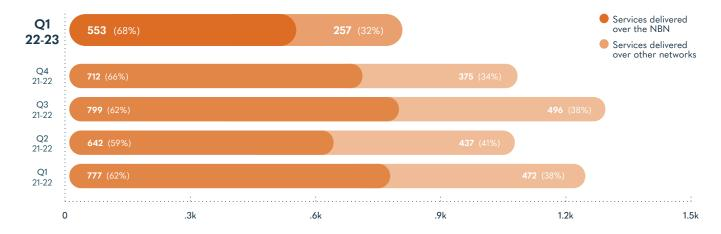


# **Complaints about landline services**

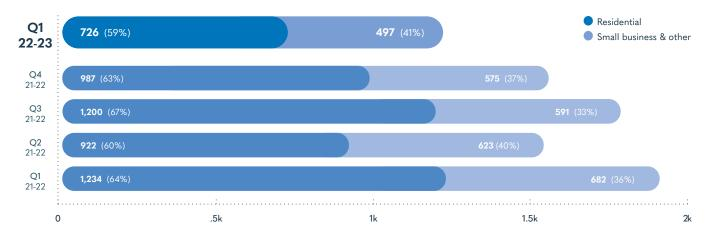
#### Top 10 issues for landline services



#### Fault and connection complaints



#### Landline complaints by consumer type

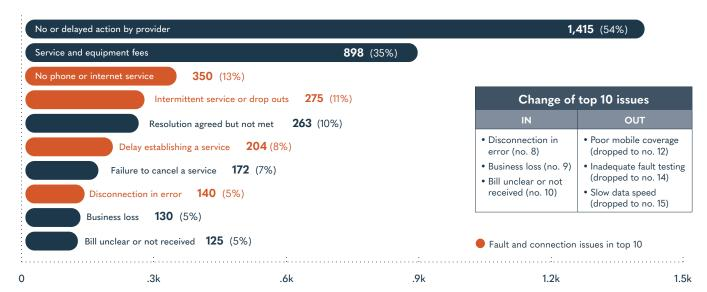




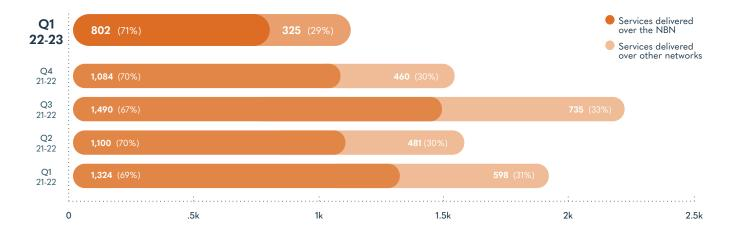


# Complaints about multiple services

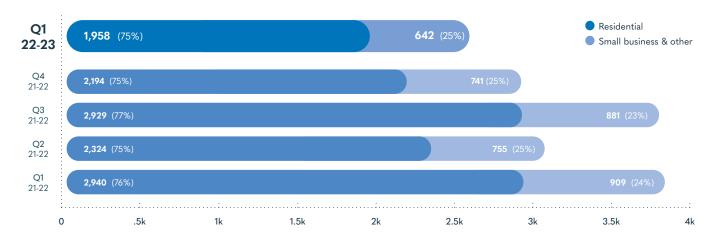
#### Top 10 issues for multiple services



#### Fault and connection complaints



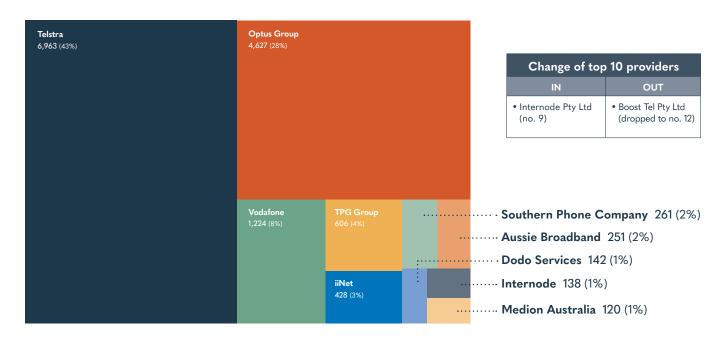
#### Multiple services complaints by consumer type





## Top 10 providers by complaints

#### Top 10 providers by complaint numbers



Top 10 providers by service type

Organisation/Group	Internet	Landline	Mobile	Multiple	Property
Telstra Corporation	1,805	750	2,967	1,394	47
Optus Group	926	189	2,811	694	7
Vodafone Australia Limited	138	1	999	86	-
TPG Group	368	59	94	82	3
iiNet Ltd	279	53	33	60	3
Southern Phone Company Ltd	107	28	82	44	-
Aussie Broadband Limited	204	7	12	27	1
Dodo Services Pty Ltd	83	8	28	22	1
Internode Pty Ltd	97	7	11	22	1
Medion Australia Pty Limited	-	-	119	1	-

Complaint data is calculated as at the end of the current reporting quarter.

Data does not reflect cancellations or reclassifications that are processed by the TIO after the most recent quarter end date.



### Unresolved and escalated complaints

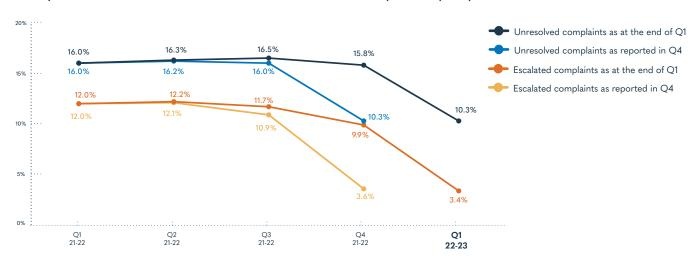
An unresolved complaint is a complaint or enquiry referral that the consumer tells us was not resolved after we referred it to the provider.

Most unresolved complaints proceed to dispute resolution and are called escalated complaints. Some unresolved complaints are not escalated - this can be because the issue is resolved before escalation, the issue that remains unresolved is not a matter we can assist with, or the consumer decides not to proceed with the complaint.

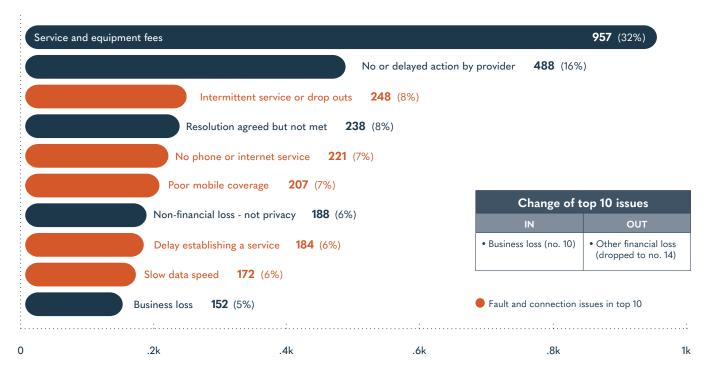
The graph below shows the proportion of complaints and enquiry referrals that were referred to providers and returned to us as unresolved complaints, and the proportion that were escalated.

The proportions of unresolved and escalated complaints increase over time, and so the proportions reported in our previous report have increased. This is because consumers who made their complaint in an earlier quarter may not return to us with an unresolved complaint until the next quarter. We expect the proportion of unresolved complaints from the more recent quarters will similarly increase.

#### Snapshot of unresolved and escalated complaint proportions



#### Top 10 issues in unresolved complaints



### How we do data

This section explains the finer points of our data.

#### **Complaints**

Where we talk about complaints, these:

- are expressions of dissatisfaction about a provider when the consumer has contacted the provider and is not satisfied with the outcome. We send complaints to specialist teams at providers for another attempt at resolution. Most complaints are resolved in this process
- · may include more than one issue
- do not include enquiries, enquiry referrals or withdrawn complaints.

#### Contacts

Where we talk about contacts, these:

- include calls, emails and online forms that come through our public portals
- · exclude calls and emails to individual staff members and abandoned calls
- exclude identified data anomalies within the financial year
- include all contact up until a complaint is classified as unresolved.

#### **Data updates**

No data adjustments are made to quarterly series after the end of the quarter's financial year.

Complaint data is calculated as at the end of the current reporting quarter.

Previous quarters may be adjusted if a complaint or enquiry is cancelled or reclassified before the end of the current reporting quarter and before the end of financial year.

Data does not reflect cancellations or reclassifications that are processed by the TIO after the most recent quarter end date.

If we find other data that requires adjustment, we will also make these adjustments within the financial year.

Dispute resolution is where we work with providers and consumers to resolve escalated complaints.

**Early resolution** is where we take initial contacts from consumers and log them as enquiries or send complaints to providers.

**Enquiry referrals** are complaints that have not been raised with the provider before a consumer contacts us. We send these complaints to providers but give providers a longer time to try to resolve these.

Escalated complaints are a subset of unresolved complaints that proceed to dispute resolution.

Some unresolved complaints are not escalated – this can be because the issue is resolved before escalation, the issue that remains unresolved is not a matter we can assist with, or the consumer decides not to proceed with the complaint.

Complaints that are reclassified before the end of the financial year will be removed from the total count of escalated complaints. Complaints can be reclassified if they are escalated in error (for instance, the issue was already resolved).



Faults and connection complaints are complaints that include issues from the connection, no service, and poor service quality issue sub-categories. These are only counted once, regardless of the number of issues raised in the complaint. These complaints may have other issues that do not relate to faults or connections.

**Internet complaints** relate to services delivered over fixed-line or fixed wireless internet connections. These complaints do not include internet services delivered by mobile devices or Voice over Internet Protocol (VoIP) services delivered over the internet.

**Issues** A single complaint can have more than one issue. Where we talk about complaint numbers, we only count complaints once. Where we talk about issues, we count all the issues.

**Issues in complaints** are recorded based on six broad categories that follow the lifecycle of a consumer's relationship with their phone or internet provider. From September 2019 we introduced new keywords to better capture the emerging issues in complaints. For a complete list of issues in complaints see pages 13, 14, and 15.

Landline complaints includes complaints about voice services delivered over the Public Switched Telephone Network (PSTN) and voice services delivered over the National Broadband Network (VoIP services delivered over fixed-line internet connections are also included).

**Member groupings** Optus group includes "Optus Internet Pty Ltd", "Opus Mobile Migrations Pty Ltd", "Optus Mobile Pty Ltd" and "Optus Networks Pty Ltd". TPG group includes "TPG internet Pty Ltd" and "TPG Network Pty Ltd".

**Member status** If members are currently undergoing cessation to terminate their membership, they are not included in the count of active members.

**Mobile complaints** are complaints relating to a mobile telephone device or service, including complaints about internet accessed through a mobile telephone service.

Multiple complaints relate to complaints about more than one service type with the same provider.

Online includes all web forms and emails.

Percentages within the report have been rounded, so totals may not add to 100%.

**Property complaints** includes complaints about damage to a provider's or landowner's property, or a dispute about use of property by a carrier.

Small business includes small businesses, not-for-profits, and charities.

**Top 10 providers** Where we talk about the Top 10 providers, we mean those we received the most complaints about in the quarter. The data does not reflect the number of customers or services in operation. A consumer making a complaint does not necessarily mean a provider or network operator is at fault.

**Unresolved complaints** An unresolved complaint is a complaint or enquiry referral that the consumer tells us was not resolved after we referred it to the provider. Most unresolved complaints proceed to dispute resolution, and are called escalated complaints. Some unresolved complaints are not escalated – this can be because the issue is resolved before escalation, the issue that remains unresolved is not a matter we can assist with, or the consumer decides not to proceed with the complaint.



## Issues in complaints

Descriptions in the body of the document contain additional words to provide clearer descriptions of the keyword in isolation of the other categories (for example, Number Problem due to connection, disconnection or transfer).

#### Establishing a service

Category	Keyword		
	Product unsuitable		
	Inadequate documentation		
	Inadequate credit assessment		
	Inadequate explanation of product*		
Making a contract	Refused a service		
	Cooling off		
	Unable to contract		
	Misleading conduct		
	Unconscionable conduct		
	Variation by provider		
	Request to change account holder		
	Not liable for contract		
In contract	Unfair contract terms		
	Equipment finance agreement		
	Mishandled or inaccurate information - not personal**		
	Failure to cancel*		
	Delay		
	Number problem		
Connection	Changing provider*		
	Unauthorised transfer		

<sup>\*\*</sup> New keyword introduced from January 2022



<sup>\*</sup>New keyword introduced from September 2019.

#### Service delivery

Category	Keyword		
	No service		
No service	Disconnection in error		
	Network outage		
	Intermittent/drop outs		
	Poor mobile coverage		
Poor service quality	Noise/interference		
	Slow data speed		
	Restricted service		
Faviancet	Unsuitable		
Equipment	Fault		
	Priority assistance		
	Disability equipment		
Special and account services	Enhanced/add-on feature		
	Directory listing - business		
	Can't access account or data - technical**		
	Loyalty programs**		

#### Payment for a service

Category	Keyword		
Charges and fees	Bill unclear/not received		
	Excess data		
	Excess call/sms/mms		
	Roaming		
	3rd party*		
	Fee for a bill		
	Connection/reconnection		
	Late payment/dishonour		
	Termination		
	Service and equipment		
	Technician		
	Direct debit		
Payments	Missing payment		
	Unsuitable payment options		
	Payment extension		
	Financial hardship/repayment arrangement		
Debt management	Barring/suspension/disconnection		
	Credit default report		
	Sold debt		
	Debtor harassment		
	Statute barred debt/bankrupt		
	Not liable for debt		

<sup>\*</sup>New keyword introduced from September 2019.

<sup>\*\*</sup> New keyword introduced from January 2022



#### **Customer service**

Category	Keyword	
	Object to collection	
	Unauthorised disclosure	
Personal information	Information inaccurate	
	Access denied	
	Silent number/directory listing	
	Business loss*	
	Customer Service Guarantee*	
Compensation sought*	Other financial loss*	
	Non-Financial loss - privacy	
	Non-Financial loss - not privacy **	
	Uncontactable	
	Refusal to deal with representative	
	Missed appointment	
Des de la constant	No or delayed action	
Provider response	Resolution agreed but not met	
	Rudeness	
	Unwelcome/life threatening communications	
	Inadequate fault testing*	

#### **Property**

Category	Keyword	
	Hazardous, non-compliant or temporary infrastructure	
Infrastructure	Location of equipment	
	By consumer	
Damage	By provider	
	By 3rd party	

<sup>\*\*</sup> New keyword introduced from January 2022



<sup>\*</sup>New keyword introduced from September 2019.

### Contact us

You can complain through our website at <a href="https://www.tio.com.au">www.tio.com.au</a> or by calling 1800 062 058.

You can post a letter to PO Box 276, Collins Street West, VIC 8007 or fax it to 1800 630 614.

If you need to use a language other than English, call the Translating and Interpreting Service on 134 450 and they will help you speak with us. They are a free service.

If you would like to make a complaint using our Auslan Video Interpreting Service, please visit this link: <a href="https://www.tio.com.au/auslan-booking-form">www.tio.com.au/auslan-booking-form</a>

Calls to the above numbers on mobile phones may incur charges.

#### Getting someone to help you

You can also ask someone else to complain for you or your business, such as a friend, family member, or financial counsellor. Ask for our authorisation forms over the phone or find them on our website.





